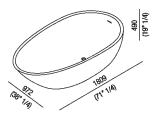




Bathtub AVAS0916\_

design Benedini Associati, 2005

Deep free-standing bathtub in Cristalplant® biobased.



#### Finishes

White

White/dark grey

White/light grey



Materials



Cristalplant® biobased



Oval bathtub made from white Cristalplant® biobased or two colourd (exterior in dark grey RAL7021 or light grey RAL 7044); with overflow, without tap holes. Taps can be wall or floor mounted. The bathtub must be fitted with waste trap .MET0477 or .MET0477C (.MET0434 or .MET0477C for display tubs). The two-coloured model can be made in colours chosen by the client with a surcharge of 15% on the price of the two-coloured finish. For an easier installation of the bathtubs we recommend to use the template for the positioning of the waste trap AKITPZVAS.

Height:	49 cm	19" 1/4 inches
Length:	180.9 cm	71" 1/4 inches
Weight:	115 kg	254 lbs
Depth:	97.2 cm	38" 1/4 inches
Capacity:	320	84 gal
Packaging:	111 x 193 x 68 cm	43" 6/8 x 76" x 26" 6/8 inches
Total weight:	163 kg	360 lbs

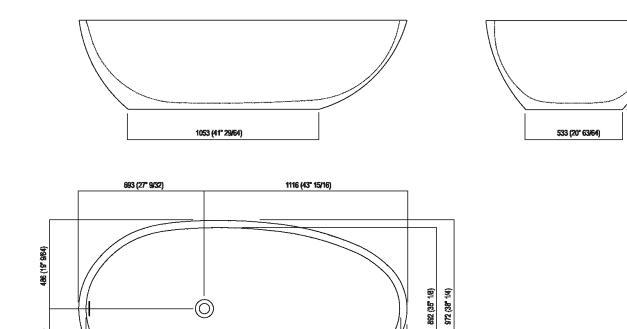




490 (19" 1/4)

### Main dimensions

486 (19" 9/64)

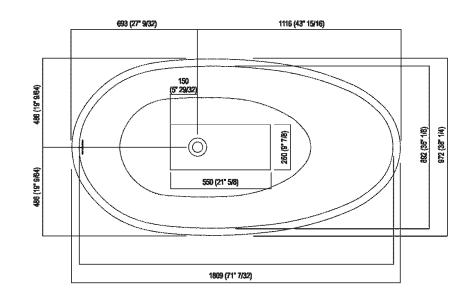


1809 (71° 7/32)





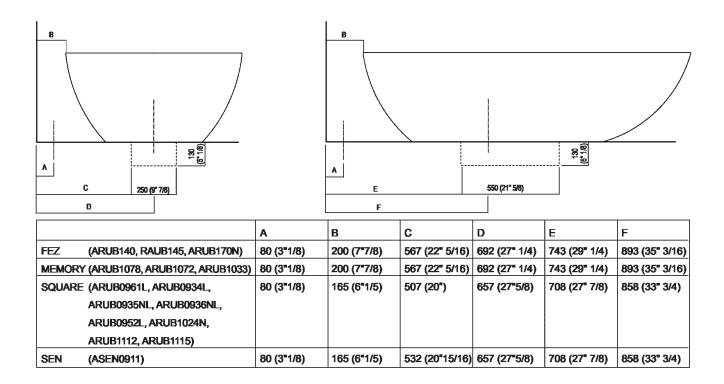
**Dimensions for recess** 







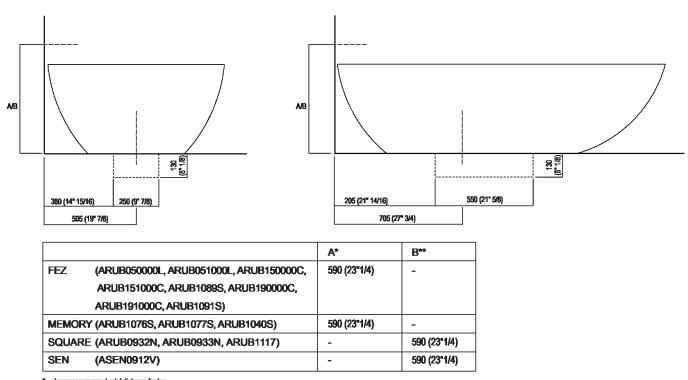
#### **Dimensions for freestanding spouts**







#### Dimensions for wall mounted taps

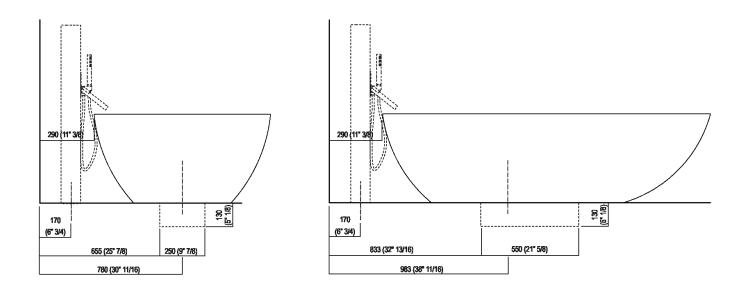


inseresse gruppo / axiel distance for tap
filo inferiore gruppo / Tap's lower edge





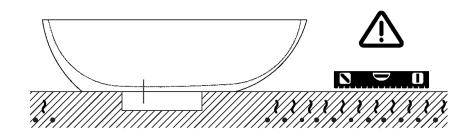
**Dimensions for tap support** 







Note



La vasca deve essere installata su un pavimento perfettamente piano. The bathtub must be positioned on a flat floor surface.

E' necessario predisporre a pavimento un pozzetto. It is necessary to prepare a recess in the floor.

Evitare di realizzare impianti di riscaldamento nell'area sottostante la vasca. Avoid the installation of floor heating plants in the area under the bathtub.