



Washbasin with support structure ACER0730S\_

Benedini Associati, 1999

Independent marble washbasin in white Carrara marble.



#### Finishes



White Carrara



Black Marquina



Grey Carnico



Dark Emperador



Green Alpi



#### Materials



Marble

Stainless steel



Rectangular washbasin in white Carrara marble, grey canic marble, black Marquina marblr, green Alpi marble o Emperador dark marble, without overflow, without tap hole; supported by polished stainless steel structure. Complete with fixing kit. Designed for waste .MET0563.

Height:	16 cm	6" 1/4 inches
Width:	63 cm	24" 3/4 inches
Weight:	34 kg	75 lbs
Depth:	40 cm	15" 3/4 inches
Packaging:	70 x 48 x 28 cm	27" 4/8 x 18" 7/8 x 11" inches
Total weight:	41 kg	90 lbs



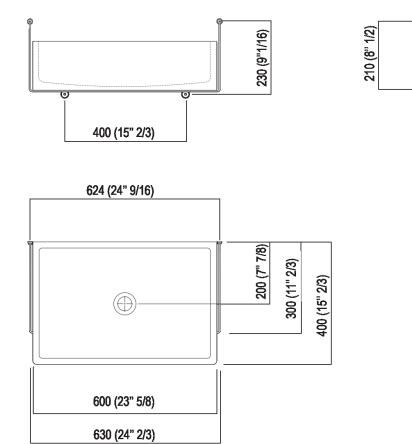
Ш



50 (2")

160 (6" 1/2)

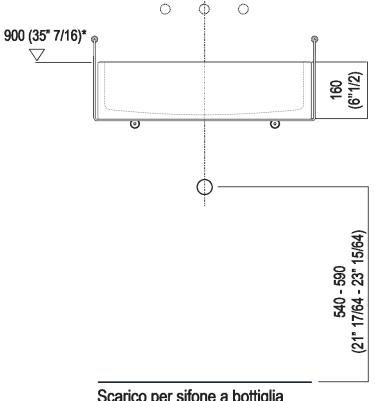
#### Main dimensions







Installation notes



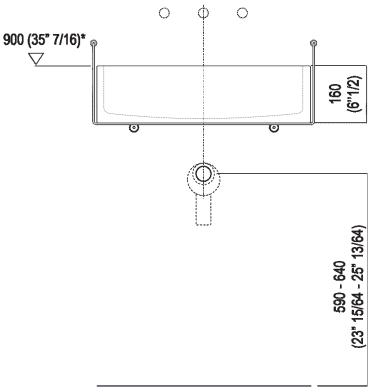
Scarico per sifone a bottiglia Drain for bottle trap

\*h.consigliata / advised h.





Installation notes



Scarico per sifone ad incasso Drain for concealed waste trap

\*h.consigliata / advised h.

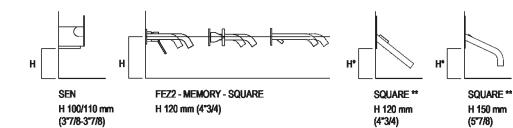




Tap position, recommended height

#### **POSIZIONE RUBINETTERIA / TAP POSITION**

Altezza consigliata / Recommended height



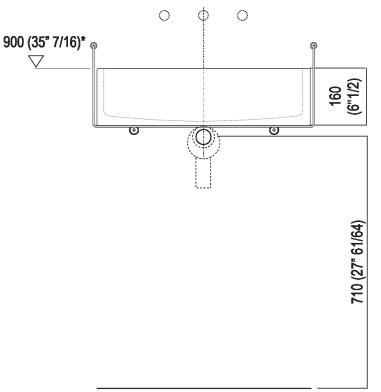
Filo superiore lavabo Upper wasbasin edge

\* ARUB1009D - ARUB1009C: H + 25 mm (1\*) \*\* Ad essurimento/ While stocks last





#### Installation notes



Scarico per sifone ad incasso e piletta con canotto fisso Drain for concealed waste trap with not adjustable pipe

\*h.consigliata / advised h.